

## CONDUCTIVE PLASTIC

#### SYNCHRO DESIGN

# PK613-16

## **Precision Potentiometer with conductive plas**tic resistance element

- · High-resolution resistance element of conductive plastic
- · Short-circuit distances and additional taps available upon request
- · Resistance value and active angle can be customized as desired











## **TECHNICAL DATA**

Housing material	aluminum, anodized
Housing diameter	36.5 mm
Model	synchro size 13
IP code	IP30
Shaft diameter	6 mm
Adjustment speed	max. 1000 U/min.
Torque	0.05 Ncm
Wiper without limit stops	no
Multiple execution	sixfold
Bearing	sintered bearing
Connection	faston plug / solder-type terminals
Fastening	clamp fixing
Resistance element	conductive plastic
Active angle	max. 352°

Resistance values	to 10 kΩ
Resistance tolerance	± 10 %
Linearity tolerance	±1.5 % / ±0.15 % (on request)
Resolution	almost infinite
Capacity	1 W
Temperature range	-30 °C to +80 °C
Temperature coefficient	0.02 % / °C
Lifetime The lifetime depends on the application	typical 10–50 Mio. Cycles and environmental conditions.
Vibration*	5-200 Hz, 10 g
Shock*	50 g, 6 ms

\*Depending on customer specifications.

Article master number

1565Z02

## Typical

## **APPLICATION AREAS**















Optionally available

## **PROTECTIVE HOUSING**

To protect against mechanical damage and extreme environmental conditions, as well as for necessary adaptation gears and additional switches, suitable housings are available in various designs.



For more information on protective housings, click here:www.fsg-sensors.de



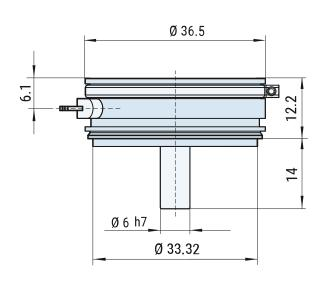


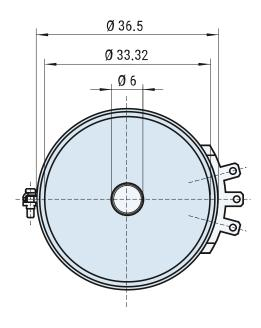
## **CONDUCTIVE PLASTIC**

#### SYNCHRO DESIGN

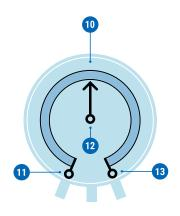
## PK613-16

## **DIMENSIONAL DRAWINGS**





#### CONNECTION



#### Standard

- 11 Resistance start
- 12 Wiper
- 13 Resistance end

#### Optional

10 Additional tap

#### **CIRCUIT VARIATIONS**

Wire-wound resistive elements conductive plastic, printed on glass fiber reinforced substrate. Maximum active angle is 355°. Smaller angles, taps, and shorted sections are available on request.













- 1 Wiper limited by stops
- 2 Wiper continues rotation over 360°
- 3 Free arrangement of shorted sections
- 4 Free arrangement of taps
- 5 Sin/cos characteristic curve
- 6 Two electrically isolated windings on a winding body, angle ≤175°

#### CONTACT

If you have any questions about this or any other FSG product, please do not hesitate to contact us.



## BERLIN (HQ)

Fernsteuergeräte Kurt Oelsch GmbH Jahnstraße 68 + 70 12347 Berlin



+49 30 6291-1

+49 30 6291-277

© Fernsteuergeräte Kurt Oelsch GmbH No guarantee for the correctness, completeness of the contents. The product illustration may ditter from original.