



CONDUCTIVE PLASTIC

SYNCHRO DESIGN

PK611-15d

Precision Potentiometer with conductive plastic resistance element

- · High-resolution resistance element of conductive plastic
- · Short-circuit distances and additional taps available upon request
- · Suitable for measurement data acquisition in small spaces











TECHNICAL DATA

Housing material	aluminum, anodized
Housing diameter	28 mm
Model	synchro size 11
IP code	IP30
Shaft diameter	6 mm
Adjustment speed	max. 1000 U/min.
Torque	0.04 Ncm
Wiper without limit stops	yes
Multiple execution	triple
Bearing	ball-bearing
Connection	solder-type terminals
Fastening	clamp fixing
Resistance element	conductive plastic
Active angle	max. 345°

Resistance values	to 10 kΩ
Resistance tolerance	± 20 %
Linearity tolerance	±2 %
Resolution	almost infinite
Capacity	0.5 W
Temperature range	-30 °C to +80 °C
Temperature coefficient	0.02 % / °C
Lifetime The lifetime depends on the application	typical 10–50 Mio. Cycles and environmental conditions.
Vibration*	5-200 Hz, 10 g
Shock*	50 g, 6 ms

*Depending on customer specifications.

Article master number

1120Z02

Typical

APPLICATION AREAS













Optionally available

PROTECTIVE HOUSING

To protect against mechanical damage and extreme environmental conditions, as well as for necessary adaptation gears and additional switches, suitable housings are available in various designs.



For more information on protective housings, click here:www.fsg-sensors.de

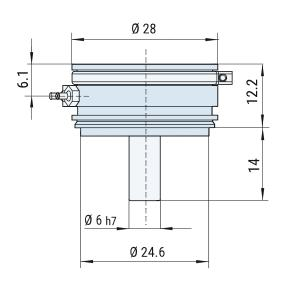


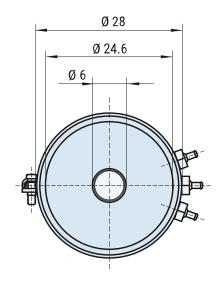
CONDUCTIVE PLASTIC

SYNCHRO DESIGN

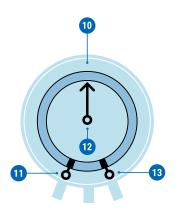
PK611-15d

DIMENSIONAL DRAWINGS





CONNECTION



Standard

- 11 Resistance start
- 12 Wiper
- 13 Resistance end

Optional

10 Additional tap

CIRCUIT VARIATIONS

Wire-wound resistive elements conductive plastic, printed on glass fiber reinforced substrate. Maximum active angle is 355°. Smaller angles, taps, and shorted sections are available on request.













- 1 Wiper limited by stops
- 2 Wiper continues rotation over 360°
- 3 Free arrangement of shorted sections
- 4 Free arrangement of taps
- 5 Sin/cos characteristic curve
- 6 Two electrically isolated windings on a winding body, angle ≤175°

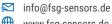
CONTACT

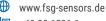
If you have any questions about this or any other FSG product, please do not hesitate to contact us.



BERLIN (HQ)

Fernsteuergeräte Kurt Oelsch GmbH Jahnstraße 68 + 70 12347 Berlin







+49 30 6291-277

© Fernsteuergeräte Kurt Oelsch GmbH No guarantee for the correctness, completeness of the contents. The product illustration may ditter from original.