



MAXIMUM PERFORMANCE IN SERIES

OUR ROTARY ENCODER PORTFOLIO

is characterized by its versatile and flexible use in a variety of applications.

It proves its special capabilities even under difficult operating conditions.

FSG encoders are manufactured with the highest precision and quality – Made in Germany.

FUNCTIONALITY

- Absolute single and multi-turn encoders
- Measuring system magnetic, contactless
- Shaft diameter 6 / 10 mm

MAXIMUM FLEXIBILITY

- Housing diameter: 22–100 mm
- Housing: anodized aluminum / stainless steel
- · Plug or cable connection

RELIABILITY

- Functional safety PLd / SIL2
- ATEX / IECEx / DNV
- Degree of protection: up to IP66 / IP68 / IP69K

MAXIMUM COMPATIBILITY

- 4-20 mA
- 0,5 V-4,5 V / 0-10 V
- CAN / CANopen / CANopen-safety
- Profinet
- HART-protocol






Electrical and mechanical adaptations are also possible for **small quantities** at any time on request.



info@fsg-sensors.de



ROTARY ENCODERS DE SERIES

MH609

MH613

MH620

MH1023

MH1023-MU-EX

MH-II-GS60

COMPATIBLE

Analogue & Digital

TYPE OF CONSTRUCTION Ø 22–100 mm





DIAMETER 22 mm

MH609

Redundant Miniature Encoder Series

The miniature encoder of series MH609 has a redundant Hall sensor and can detect angular ranges of $0-360^\circ$. The signal output is optionally via a 4-20 mA or CAN bus interface. Due to its small design, the sensor is especially suitable for use in very confined installation spaces, such as for position detection in joysticks, control levers for ships or in starter switches.









- 2x 4-20 mA or 2x CANopen
- Small design for limited installation situations
- Suitable for joysticks, starter switches, control levers, controllers

TECHNICAL DATA

Housing diameter	22.2 mm
Housing material	aluminum, anodized
Housing length	about 41 mm
IP code of housing up to	IP65
Shaft diameter	6 mm
Shaft material	stainless steel
Angle of rotation max.	360°
Revolution max.	1
Connection	cable
Fastening	central fixing / clamp fixing

Version	redundant
Maximum load current	600 Ω
Accuracy typical	±0.3°
Resolution	12 bit
Supply	18V-35 V
Current consumption	< 50 mA
Temperature range	-40 °C to +85 °C
Temperature coefficient	0.1° / 10 K
EMV	ISO 13766-1/-2, EN 61000-6-2/-4
Vibration	4 g Sinus, 5-100 Hz
Shock	25 g, 6 ms

C € – conform

available in following **VERSIONS**



Type designation	Versions:
MH609-II-MU-i	2x 4-20 mA / Clamp fixing via synchro flange
MH609-II-u-P	2x 0.5-4.5 V / Clamp fixing via synchro flange
MH609y-II-CAN	2x CANopen / Central fixing M10 x 0.75
MH609-II-CAN	2x CANopen / Clamp fixing via synchro flange















MH613

Programmable Rotary Encoder Series of the Compact Class

The MH613 rotary encoder series is characterized by a compact housing structure. Due to its variety of models and a simple signal setting via the membrane keyboard on the back, it offers great flexibility and a wide range of possible applications.

The MH613 series has a non-contact, magnetic measuring system and can be used as a single or multi-turn encoder version for up to 16 revolutions.

- Available as single and multi-turn encoder
- · Current output is programmable via membrane keypad
- · Compact, robust design

TECHNICAL DATA

Housing diameter	36.5 mm
Housing material	aluminum
Housing length	about 37 mm
IP code of housing up to	IP65
Shaft diameter	6 mm
Shaft material	stainless steel
Angle of rotation max.	360° / 5760°
Revolution max.	1 / 16
Connection	plug / cable / solder-type terminals
Fastening	clamp fixing / threaded

Version	single-gang
Maximum load current	600 Ω
Accuracy typical	±0.1 %
Resolution	14 bit + 2 bit
Supply	18 V-33 V
Current consumption	< 50 mA
Temperature range	-30 °C to +70 °C
Temperature coefficient	0.1° / 10 K
EMV	ISO 13766-1/-2, EN 61000-6-2/-4
Vibration	4 g Sinus, 5-100 Hz
Shock	50 g, 6 ms

C € – conform

available in following **VERSIONS**



Type designation	Signal output	Revolution max.
MH613-MU-i	4 – 20 mA	1
MH613-MU-u	0 – 10 V	1

Type designation	Signal output	Revolution max.
MH16-613-MU-i	4 – 20 mA	16
MH16-613-MU-u	0 – 10 V	16



DIAMETER 50 mm

MH620

Redundant Encoder Eeries of the Compact Class

The encoders of the MH620 series are designed as redundant single-turn encoders in a compact design.

With a contactless, magnetic measuring system as well as analogue and digital interfaces, which are galvanically isolated from the sensor supply, many application possibilities are offered. A signal adjustment, in case of angle range changes for versions with analogue output, can be carried out by the user at any time via connecting cables.

In the "Z" version, the angular position can also be obtained via a scale with pointer on the rear.









- Redundant, magnetic measuring system
- Galvanic separation between supply and signal output
- Variant "Z" with additional scale and pointer for angle display

TECHNICAL DATA

Housing diameter	50.8 mm
Housing material	aluminum, anodized
Housing length	about 34 mm
IP code of housing up to	IP67
Shaft diameter	6 mm
Shaft material	stainless steel
Angle of rotation max.	360°
Revolutions max.	1
Connection	cable
Fastening	clamp fixing / threaded

Fastening	threaded	
Type designation	Signal output	Dnv
MH620-MU-i	4-20 mA	-
MH620-II-MU-i	2x 4-20 mA	_
MH620-MU-u	0-10 V	_
MH620-II-MU-u	2x 0-10 V	-
MH620-CAN	CANopen	_

Version	redundant
Maximum load current	600 Ω
Accuracy typical	±0.2 %
Resolution	14 bit
Supply	18 V-33 V
Current consumption	<80 mA
Temperature range	-30 °C to +80 °C
Temperature coefficient	0.1° / 10 K
EMV	ISO 13766-1/-2, EN 61000-6-2/-4
Vibration	4 g Sinus, 5-100 Hz
Shock	50 g, 6 ms

Signal output

2x CANopen 2x 4-20 mA

2x CANopen

2x 4-20 mA

2x CANopen

Type designation

MH620-II-CAN

MH620-II-i-CAN

MH620-II-MU-i-Z

MH620-II-MU-CAN-Z

C € – conform



available in following **VERSIONS**













SINGLE-/ MULTITURN DIAMETER 60 mm

MH1023

Robust All-in-one Encoder Series

The concept for the robust rotary encoders of the MH1023 series is designed for maximum flexibility. This means that the series can be supplied with all of the analogue and digital interfaces commonly used by FSG and equipped with almost any desired plug or cable connection. The MH1023 can be used as a single-turn or multi-turn encoder in an aluminum or optionally in a stainless steel housing for up to 4096 revolutions. With its membrane keyboard on the back for analogue interfaces, the signal output can be reprogrammed by the user at any time if required.

A variant with DNV approval is available for use in maritime applications.

- · Redundant, magnetic measuring system optional
- DNV-approval
- Signal programming via membrane keypad

C € – conform



available in following **VERSIONS**



Housing diameter	60 mm
Housing material	aluminum / stainless steel
Housing length	about 67 mm
IP code of housing up to	to IP67
Shaft diameter	6 / 10 mm
Shaft material	stainless steel
Angle of rotation	360°
Revolutions	1 / 64 / 4096
Connection	plug / cable
Fastening	central fixing

Version	single-gang / redundant
Maximum load current	600 Ω
Accuracy typical	±0.1 %
Resolution	14 bit /360°
Supply	18 V-33 V DC
Current consumption	< 80 mA
Temperature range	−30 °C to +70 °C
Temperature coefficient	0.1° / 10 K
EMV	ISO 13766-1/-2, EN 61000-6-2/-4
Vibration	4 g Sinus, 5-100 Hz
Shock	50 g, 6 ms

Type designation	Signal output	DNV	SIL / PL	Max. rotation
MH1023-MU-i	4-20 mA	-	-	1
MH1023-II-MU-i	2x 4-20 mA; sin-, cos- characteristic curve	✓	-	1
MH1023-CAN	CANopen	-	✓	1
MH4096-1023-CAN	CANopen	-	-	4096
MH64-1023-MU-i	4-20 mA	-	-	64
MH64-1023-CAN	CANopen	-	✓	64



DIAMETER 60 mm

MH1023-Ex

Robust All-in-one Encoder Series for Explosion-proof Applications

The MH1023-Ex series is available as explosion-proof versions with ATEX or IECEx approval in singleturn design.

The signal is output via an intrinsically safe 4–20 mA current interface in the 2-wire system, whereby the output signal can be adjusted to new angle ranges by the user at any time using a membrane keyboard on the back.

- Atex, IECEx approved
- Magnetic measuring system
- Robust housing design









TECHNICAL DATA

Housing diameter	60 mm	Maximum load current	600 Ω
Housing material	aluminum, anodized / stainless steel	Accuracy typical	<±0.2 %
Housing length	about 34 mm	Resolution	12 bit, 14 bit
IP code of housing up to	IP65	Supply	8 V-26 V
Shaft diameter	10 mm	Current consumption	4-22 mA
Shaft material	stainless steel	Tamananahura alaasaa	T6: -30 to +60 °C, T4: -30 to +80 °C,
Angle of rotation max.	360°	Temperature classes	with 2 channels: T6: -30 to +54 °C
Revolutions max.	1	Temperature coefficient	0.1° / 10 K
Connection	plug / cable	EMV	ISO 13766-1/-2, EN 61000-6-2/-4
Fastening	central fixing threaded holes	Vibration	10 g Sinus, 5-200 Hz
Version	2-wire system	Shock	50 g, 6 ms

C€ – conform



available in following **VERSIONS**



Type designation	Signal output	IECEx	ATEX
MH1023-MU-Ex-IECEx	4-20 mA	✓	
MH1023-MU-Ex-ATEX	4-20 mA		✓











SINGLE-/ MULTITURN DIAMETER 60 mm

MH-II-GS60

Low-cost Safety Rotary Encoder Series

The compact safety rotary encoder of the MH-II-GS60 series is designed with a redundant measuring system and as a singleturn or multi-turn rotary encoder for angle detection of up to 64 revolutions. The signals are output either via CAN-open or CANopen safety, which makes the sensor particularly suitable for safety-related applications in the PLd category. Alternatively, a 4–20 mA current interface is also available. In safety-relevant applications, the sensor thus achieves the PLc category.

- PLd- or SIL2-compliant
- Available as singleturn and multiturn encoder
- · Standard encoder for draw-wire sensors

C € – conform





available in following **VERSIONS**



Housing diameter	59.5 mm	Version	redundant
Housing material	aluminum, anodized	Maximum load current	250 Ω / 500 Ω
Housing length	about 42 mm	Accuracy typical	±0.2 %
IP code of housing up to	IP67	Resolution	14 bit
Shaft diameter	6 mm	Supply	6 V-35 V DC
Shaft material	stainless steel	Current consumption	< 50 mA
Angle of rotation max.	360°	Temperature range	−30 °C to +70 °C
Revolutions max.	1 / 8 / 16 / 32 / 64	Temperature coefficient	0.1° / 10 K
Connection	plug / cable	Vibration	4 g Sinus, 5-100 Hz
Fastening	clamp fixing / threaded holes	Shock	25 g, 11 ms


Type designation	Signal output	Max. revolutions	SIL / PL (optional)
MH-II-MU-i-GS60	4 −20 mA	1	✓
MH-II-CAN-GS60	CAN-Bus	1	✓
MH64-II-MU-i-GS60	4 –20 mA	64	✓
MH64-II-CAN-GS60	CAN-Bus	64	✓



FSG Encoder Series at a glance.

For further specifications in comparison, please feel free to contact us.

			Inn .	IP That.		.0		ans In	ax.	, autpu	, in				
	Series	Housing	Dedles of	Type designation	Sind	Seturn Mul	Revo	Intito Curr	at Volta	ge output	output SIL	PLATE	ECE	DHY	Pointe
-	MH609	Ø 22.2	65	MH609y-II-CAN	•		1			•					
				MH609-II-CAN	•		1			•					
				MH609-II-MU-i	•		1	•							
				MH609-II-u-P	•		1		•						
	MH613	Ø 36.5	65	MH613-MU-i	•		1	•							
				MH613-MU-u	•		1		•						
				MH16-613-MU-i		•	16	•							
				MH16-613-MU-u		•	16		•						
3	MH620	Ø 50.8	67	MH620-MU-i	•		1	•							
				MH620-II-MU-i	•		1	•							
				MH620-MU-u	•		1		•						
				MH620-II-MU-u	•		1		•						
				MH620-CAN	•		1			•					
				MH620-II-CAN	•		1			•					
			65	MH620-II-i-CAN	•		1			•				•	
			65	MH620-II-MU-i-Z	•		1	•						•	•
			65	MH620-II-CAN-Z	•		1			•				•	•
	MH-II-GS60	Ø 59.5	67	MH-II-MU-i-GS60	•		1	•			•				
				MH-II-CAN-GS60	•		1			•	•				
				MH64-II-MU-i-GS60		•	64	•			•				
				MH64-II-CAN-GS60		•	64			•	•				
	MH1023	Ø 60.0	67	MH1023-II-MU-i	•		1	•			•			•	
				MH1023-MU-i	•		1	•			•				
				MH1023-CAN	•		1			•	•				
				MH4096-1023-CAN		•	4096			•					
				MH64-1023-MU-i		•	64	•			•				
				MH64-1023-CAN		•	64			•	•				
	MH1023-Ex	Ø 60.0	65	MH1023-MU-Ex-ATEX	•		1					•			
				MH1023-MU-Ex-IECEx	•		1						•		



SPECIAL **VERSIONS**

MH605-II-MU MH-II-CAN-MEMS-GS60 MH8-II-MU-i-GS63 MH670-MU-i MH680-III-MU-i MH-II-MU-GS100 MH14-12-CAN-GS125

Analogue & Digital

TYPE OF CONSTRUCTION Ø 13-125 mm





DIAMETER 13 mm

MH605-II-MU

Redundant Miniature Rotary Encoder

The miniature rotary encoder of series MH605-II-MU has a redundant, magnetic measuring system.

The signal is output via two 0.5 V to 4.5 V voltage signals running in the same or in opposite directions. The output signal is adjusted to the required angle range at the factory.

With an additional programming device and suitable software, the sensor can also be adjusted by the user to any angle range up to 360°.

- · Redundant miniature analogue rotary encoder
- Two-channel signal output
- Angle range user programmable









Housing diameter	13 mm
Housing material	aluminum, anodized
Housing length	about 9 mm
IP code of housing up to	IP68 (without plug)
Shaft diameter	without shaft
Angle of rotation max.	360°
Revolutions max.	1
Connection	cable
Fastening	clamp fixing
Electronics	redundant
Maximum load current	min. 10 KΩ

Accuracy typical	<±0.3°
Resolution	12 bit
Voltage output	2x 0.5 - 4.5 V
Supply	2x 5 V DC
Current consumption	<10 mA
Temperature range	-40 °C to +105 °C
Temperature coefficient	0.1° / 10 K
EMV	ISO 13766-1/-2, EN 61000-6-2/-4
Vibration	4 g Sinus, 5-100 Hz
Shock	50 g, 6 ms











SINGLE-/ MULTITURN DIAMETER 65 mm

MH-II-CAN-MEMS-GS60

Compact Safety Encoder with additional Inclination Measurement

The special encoder of series MH-II-CAN-MEMS-GS60 has a redundant hall sensor for angle detection of a maximum of 64 revolutions. Without its internal gear, it can also be used as a single-turn encoder. In addition, the encoder is equipped with a redundant single-axis tilt sensor that can detect a tilt angle of 0-360°.

Signal output is via a CAN bus interface using CANopen or CANopen-safety protocol and is thus also suitable for safety-relevant applications. The special encoder is mainly intended for use on wire rope hoist systems and cable drums and can be used for simultaneous length and inclination measurement in construction machinery, reach stackers, mobile elevating work platforms as well as ship and harbor cranes.

- Robust single-/ multiturn encoder
- With tilt angle detection from 0°-360°
- Redundant signal acquisition for angle and inclination

TECHNICAL DATA

Housing diameter	65 mm
Housing material	aluminum, anodized
Housing length	about 76 mm
IP code of housing up to	IP67
Shaft diameter	6 mm
Shaft material	stainless steel
Angle of rotation max.	23040°
Revolutions max.	1 / 64
Temperature range	-30 °C to +70 °C
Shock	25 g, 11 ms
Vibration	4 g Sinus, 5-100 Hz
Connection	cable

Fastening	clamp fixing via synchro flange or 3x M4 of TK 42 mm
Electronics	redundant
Maximum load current	min. 10 KΩ
Accuracy typical	±0.2 %
Resolution	14 bit
Bus output	CANopen / CANopen-safety
Supply	9 V-42 V DC
Current consumption	<100 mA
Temperature coefficient	0.1° / 10 K
EMC immunity	EN 61 000-6-2
EMC interference	EN 61 000-6-4



C € - conform







DIAMETER 63 mm

MH8-II-MU-i-GS63

Robust Safety Encoder for hazardous areas

The intrinsically safe encoder of series MH8-II-MU-i-GS63 has a magnetic redundant measuring system and is designed for angle measurement up to 2880°.

Signal output is via a single-channel 4-20 mA current interface in 2-wire system.

With its IECEx approval and SIL2 functionality, the encoder is primarily intended for safety-related applications in potentiallyexplosive atmospheres.

The robust stainless steel housing is designed for particularly demanding environmental conditions as well as against temporary submersion.

- SIL2-Certification
- IECEx-Approval
- Stainless steel housing IP67









Housing diameter	63 mm
Housing material	stainless steel
Housing length	about 60 mm
IP code of housing up to	IP67
Shaft diameter	10 mm
Shaft material	stainless steel
Angle of rotation max.	2880°
Revolutions max.	8
Temperature range	- 20 °C to +60 °C
Shock	25 g, 6 ms
Vibration	2 g Sinus, 5-150 Hz

Connection	cable
Fastening	4 drill-holes Ø 5.2 mm
Electronics	redundant
Maximum load current	500 Ω
Accuracy typical	<±3°
Resolution	14 bit
Current output	4-20 mA, 2-wire system
Supply	9 V-26 V DC
Current consumption	4-20 mA
Temperature coefficient	> 0.1° / 10K
EMC immunity	EN 61 000-6-2
EMC interference	EN 61 000-6-4









DIAMETER 70 mm

MH670-MU-i

Magnetic Encoder in 2-Wire System

The robust rotary encoder of the MH670-MU-i series has a magnetic measuring system and is designed for an angle measurement of max. 360°. The signal is output via a 4-20 mA interface, which is designed in 2-wire technology. The output signal can be freely programmed by the user using the 0 % and 100 % keys.

- Current output in 2-wire system
- Signal programming via keys
- Angle measurement from 0°-360°









TECHNICAL DATA

Housing diameter	70 mm
Housing material	aluminum, anodized
Housing length	about 45 mm
IP code of housing up to	IP65 (housing)
Shaft diameter	6 mm
Shaft material	stainless steel
Angle of rotation max.	360°
Revolutions max.	1
Temperature range	- 25 °C to +80 °C
Shock	50 g, 6 ms
Vibration	10 g Sinus, 5-200 Hz

Connection	connector strip
Fastening	4 drill-holes 4,5 mm on TK 80 mm
Electronics	single-gang
Maximum load current	500 Ω
Accuracy typical	<±0.3°
Resolution	12 bit
Current output	4-20 mA, 2-wire system
Supply	18 V-33 V DC
Current consumption	4-20 mA
Temperature coefficient	0.1° / 10 K
EMC immunity	EN 61 000-6-2
EMC interference	EN 61 000-6-4



C ∈ − conform

SINGLETURN

DIAMETER 85 mm

MH680-III-MU-i

Robust Triple Rotary Encoder with additional angle display over scale + pointer on the back

The MH680-III-MU-i is a robust triple singleturn encoder that has three electrically separated measuring systems.

The signals are output via a 4-20 mA current interface for each channel.

The signal setting can be made by the user via connecting cables.

In addition, the device is equipped with a rear scale with pointer to display the angular position.

This special version is DNV approved.

Alternatively, the user can set the angle using a programming membrane on the back for each channel. This version has no back scale and DNV approval.









· Triple analogue rotary encoder

- Signal programming via connecting cable
- DNV-approval
- · With scale and pointer on the reverse



C ∈ − conform

Housing diameter	80 mm
Housing material	aluminum, hard-coat or anodized
Housing length	about 68 mm
IP code of housing up to	IP67
Shaft diameter	10 mm
Shaft material	stainless steel
Angle of rotation max.	360°
Revolutions max.	1
Temperature range	-30 °C to +70 °C
Shock	25 g, 11 ms
Vibration	4 g Sinus, 5-100 Hz

Connection	3 x M12-plug
Fastening	3 x M4 on TK 42 mm
Electronics	triple
Maximum load current	600 Ω
Accuracy typical	±0.1 %
Resolution	14 bit
Current output	3 x 4-20 mA
Supply	3 x 18 V-33 V DC
Current consumption	< 50 mA, per channel
Temperature coefficient	0.1° / 10 K
EMC immunity	EN 61 000-6-2
EMC interference	EN 61 000-6-4











DIAMETER 100 mm

MH-II-MU-GS100

Heavy-Duty Rotary Encoders in Flat Design

The robust rotary encoder of series MH-II-MU-i-GS100 has a flat steel housing with protection class IP69K.

The two opposing 4-20 mA current output signals are recorded by means of redundant hall sensors.

- Flat design for application as joint angle encoder
- IP code of housing up to: IP69K, IP68
- Redundant signal acquisition

TECHNICAL DATA

Housing diameter	100 mm
Housing material	steel, galvanized, lacquered
Housing length	about 38 mm
IP code of housing up to	IP69K, IP68
Angle of rotation max.	360°
Revolutions max.	1
Temperature range	-40 °C to +80 °C
Shock	50 g, 6 ms
Vibration	4 g Sinus, 5–100 Hz
Connection	cable

Fastening	4 x M6 on TK 80 mm
Electronics	redundant
Maximum load current	600 Ω
Accuracy typical	<±0.15°
Resolution	14 bit
Current output	2x 4-20 mA
Supply	2x 18 V-36 V DC
Current consumption	< 70 mA
Temperature coefficient	0.1° / 10 K
EMC immunity	EN 61 000-6-2
EMC interference	EN 61 000-6-4



C ∈ − conform







DIAMETER 125 mm

MH14-12-CAN-GS125

Slewing Ring Encoder with programmable gear

The slewing ring encoder is used to record the swivel angle and swivel speed on construction machines and aerial work platforms.

The sensor is equipped with a redundant multiturn measuring system. The signals are output via a CAN bus interface using either the CANopen or CANopen safety protocol. This means that the sensor is designed for safety-related applications. The encoder is supplied with a spring-loaded, backlash-free plastic gear wheel for connection to the slewing ring. The transmission ratio resulting from the gear wheel and slewing ring can be entered by the user so that the correct 360° slewing ring angle position can be determined at any time, even with continuous spinning operation in one direction.









- Redundant signal acquisition
- Programmable multiturn gear for 360° signal output
- · Suitable for use in safety-related applications



C € – conform





Housing diameter	125 mm
Housing material	aluminum, anodized
Housing length	about 58 mm
IP code of housing up to	IP67
Shaft diameter	12 mm
Shaft material	stainless steel
Angle of rotation	360°
Revolutions max.	programmable
Temperature range	-30 °C to +80 °C
Shock	50 g, 6 ms
Vibration	4 g Sinus, 5-100 Hz

Connection	plug
Fastening	on request
Electronics	redundant
Maximum load current	600 Ω
Accuracy typical	0.20 %
Resolution	0.1°
Bus output	CANopen / CANopen-safety
Supply	9 V-42 V DC
Current consumption	< 80 mA
Temperature coefficient	0.1° / 10 K
EMC immunity	500 V, 50 Hz, 1 min
EMC interference	EN 61 000-6-4


OUR PRODUCT PORTFOLIO KNOWS NO LIMITS, ONLY POSSIBILITIES.

AS VERSATILE AS YOUR REQUIREMENTS - OUR PRODUCT PORTFOLIO

Do you have any questions about our extensive product portfolio or are you looking for a solution for a special application?

No problem – all our product groups can be easily combined with each other and together with our technical support we will develop the optimal solution specifically for your application.

info@fsg-sensors.de



Wind Sensors

Foot Pedals



QUALITY & RELIABILITY 🗑

WE LEAVE NOTHING TO CHANCE.

When it comes to quality, there are no compromises for FSG - regardless of when and where our devices are in use worldwide. Maximum reliability and seamless readiness for action are our top priority. We will develop and manufacture all of our products for a long sensor life for every condition. All series devices go through an extensive 100% test in in-house laboratories and test stands. In this way we always have full control over the quality process. Our new developments pass a detailed type approval test and are certified by external institutes.

With us you are always on the safe side through:

















INDUSTRY SOLUTIONS

ANYONE DEVELOPING FOR THE INDUSTRY MUST LEARN FROM THE INDUSTRY.

Every industrial sector has its own language and its own requirements, so there is no one-size-fits-all solution. It is therefore important to us to work with our customers to develop solutions for their individual needs, regardless of which industry they come from.

As a result, FSG has been able to develop trust and expertise in all key industries over the decades. Thanks to unconventional approaches, we have often been able to set standards that many industrial sectors cannot be imagined without to this day. Today our components are trademarks for quality and innovation in many branches of industry.



THE RIGHT SOLUTION FOR EVERY INDUSTRY.







Ship



Rails



Logistics



Offshore



Medicine



Industry



Energy



Transport



Industry opportunities We feel at home in every industry.

Therefore, we can answer any question about our products and together we will find solutions to your ideas.

Contact us!



Automation



Agricultural



Mining



info@fsg-sensors.de



DISTRIBUTION MEANS TRUST. THAT'S WHY WE ONLY TRUST THE BEST.

Through the international orientation of our company and the consistent expansion of new sales structures and opportunities, we offer our global customers a presence close to the market of specialists for measurement and sensor technology from FSG Fernsteuergeräte.

EUROPE

Germany - Headquarters

FERNSTEUERGERÄTE Kurt Oelsch GmbH

+49 30 6291-1 sales@fsg-sensors.de www.fsg-sensors.de

Italy

MILEXIA ITALIA S.p.A.

+39 24 81900 info@milexia.it www.milexia.com

Sweden

Pulsteknik AB

+46 702277811 andreas.anselmius@pulsteknik.se www.pulsteknik.se

Czech Republic

SCHMACHTL CZ spol. s r.o.

+420 244 001 500 office@schmachtl.cz www.schmachtl.cz

Finland

FISEG Oy

+358 50 5726268 aki.luukkainen@fiseg.fi www.fiseg.fi

Netherlands / BEL / LUX

Batenburg Applied Technologies

+31 10 2928787 controllers-sensors@batenburg.nl www.batenburg-appliedtechnologies.nl

Switzerland

Omni Ray AG

+41 44 8022737 m.leemann@omniray.ch www.omniray.ch

Austria

Schmachtl GmbH

+43 732 7646-0 j.petschl@schmachtl.at www.schmachtl.at

France

ICA systèmes Motion

+33 390 226683 info@icacontact.fr www.icacontact.fr

Norway

Elteco AS

+47 35 562070 ci@elteco.no www.elteco.no

Spain

Electromediciones Kainos, S.A.U.

+34 93 4742333 sballus@kainos.es www.kainos.es

INTERNATIONAL

North and South America

FSG Sensors Inc.

+1 207 480-3173 sales@fsg-sensors.com www.fsg-sensors.com

South Africa

Mecosa (Pty) Ltd.

+27 11 257-6100 measure@mecosa.co.za www.mecosa.co.za

India

Manglam Electricals

+91 11 23942222 karn.shanker@manglamelectricals.com www.manglamelectricals.com



90% depth of production, 100% passion



Due to 90% vertical integration, we can customize our products 100% to your needs.

4 plants, one location: Germany



Every day, over 470 emplovees ensure that you are satisfied and that "Made in Germany" continues to stand for quality.

Our standard: customization



FSG products are not only excellent, they are always perfectly designed and customized for your requirements.

75 years of innovation is tradition



We will develop measurement sensors that are reliable and perfectly matched to their intended use. Our solutions often become industry innovations and have been for 75 years.

Always where our customers are



FSG is represented internationally and we guarantee you the best support, no matter when and where you need us.

IMPRINT

Publisher

FERNSTEUERGERÄTE Kurt Oelsch GmbH Jahnstraße 68 + 70, 12347 Berlin

Editing and responsible for content

Carsten Schulz (gemäß § 18 Abs. 2 MStV)

Copyright

All contents, in particular texts, photographs and graphics are protected by copyright.

All rights, including reproduction, publication, editing and translation, are reserved by FERNSTEUERGERÄTE Kurt Oelsch GmbH.

Guarantee

The contents were created with the greatest possible care. However, FERNSTEUERGERÄTE Kurt Oelsch GmbH does not guarantee the accuracy, completeness and timeliness of the content provided.

© Fernsteuergeräte Kurt Oelsch GmbH



அ ப்ப் BERLIN (HQ)

Fernsteuergeräte Kurt Oelsch GmbH Jahnstraße 68 + 70 12347 Berlin

fon +49 30 6291-1 fax +49 30 6291-277

info@fsg-sensors.de www.fsg-sensors.de

