

CONDUCTIVE PLASTIC PK309-15d

Miniature Potentiometer with conductive plastic resistive element

SYNCHRO DESIGN

- High-resolution resistance element of conductive plastic
- Short-circuit distances and additional taps available
 upon request
- · Available with sine/cosine resistance element





TECHNICAL DATA

Housing material	aluminum, anodized
Housing diameter	22.2 mm
Model	synchro size 9
IP code	IP30
Shaft diameter	3 mm
Adjustment speed	max. 1000 U/min.
Torque	0.03 Ncm
Wiper without limit stops	yes
Multiple execution	triple
Bearing	ball-bearing
Connection	faston plug / solder-type terminals
Fastening	clamp fixing
Resistance element	conductive plastic
Active angle	max. 345°
Torque Wiper without limit stops Multiple execution Bearing Connection Fastening Resistance element	0.03 Ncm yes triple ball-bearing faston plug / solder-type terminals clamp fixing conductive plastic

Resistance values	to 10 kΩ
Resistance tolerance	± 20 %
Linearity tolerance	±2 %
Resolution	almost infinite
Capacity	0.5 W
Temperature range	-30 °C to +80 °C
Temperature coefficient	0.02 % / °C
Lifetime The lifetime depends on the application	typical 10-50 Mio. Cycles and environmental conditions.
Vibration*	5-200 Hz, 10 g
Shock*	50 g, 6 ms

*Depending on customer specifications.

Article master number 1105Z02

Optionally available

PROTECTIVE HOUSING

To protect against mechanical damage and extreme environmental conditions, as well as for necessary adaptation gears and additional switches, suitable housings are available in various designs.



For more information on protective housings, click here:www.fsg-sensors.de



Typical APPLICATION AREAS



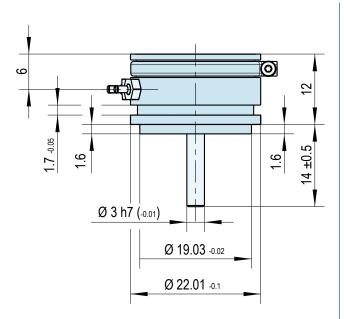


CONDUCTIVE PLASTIC

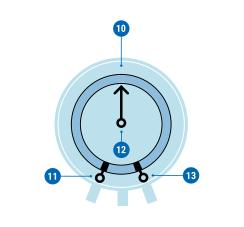
SYNCHRO DESIGN

PK309-15d

DIMENSIONAL DRAWINGS



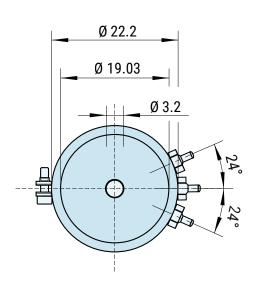
CONNECTION



Standard

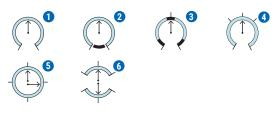
- 11 Resistance start
- 12 Wiper
- 13 Resistance end

Optional 10 Additional tap



CIRCUIT VARIATIONS

Wire-wound resistive elements **conductive plastic**, printed on glass fiber reinforced substrate. Maximum active angle is 355°. Smaller angles, taps, and shorted sections are available on request.



- 1 Wiper limited by stops
- 2 Wiper continues rotation over 360°
- **3** Free arrangement of shorted sections
- 4 Free arrangement of taps
- 5 Sin/cos characteristic curve
- 6 Two electrically isolated windings on a winding body, angle ≤175°

CONTACT

If you have any questions about this or any other FSG product, please do not hesitate to contact us.

BERLIN (HQ)

Fernsteuergeräte Kurt Oelsch GmbH Jahnstraße 68 + 70 12347 Berlin

Sensor Single Sensor Side
 www.fsg-sensor Side
 +49 30 6291-1
 +49 30 6291-277

© Fernsteuergeräte Kurt Oelsch GmbH No guarantee for the correctness, completeness of the contents. The product illustration may ditter from original.