

WIRE WINDING PW620-15

Wire wound precision Potentiometer

- · High-resolution resistive element with caterpillar winding
- · Short-circuit distances and additional taps available upon request

SYNCHRO DESIGN

· Resistance value and active angle can be customized as desired





TECHNICAL DATA

| Housing material | aluminum, anodized |
|---------------------------|-------------------------------------|
| Housing diameter | 50.8 mm |
| Model | synchro size 20 |
| IP code | IP30 |
| Shaft diameter | 6 mm |
| Adjustment speed | max. 360 U/min |
| Torque | 0.05 Ncm |
| Wiper without limit stops | no |
| Multiple execution | sixfold |
| Bearing | ball-bearing |
| Connection | faston plug / solder-type terminals |
| Fastening | clamp fixing |
| Resistance element | caterpillar |
| Active angle | max. 345° |

| Resistance values | to 20 kΩ |
|---|------------------|
| Resistance tolerance | 5% |
| Linearity tolerance | ±0.2 % |
| Resolution | 3434 turns |
| Capacity | 1 W |
| Temperature range | -30 °C to +80 °C |
| Temperature coefficient | 0.00 17 % / °C |
| Lifetime typical 10–50 Mio. Cycles The lifetime depends on the application and environmental conditions. | |
| Vibration* | 5-200 Hz, 10 g |
| Shock* | 50 g, 6 ms |

Specific features

2 additional switches, fixed

*Depending on customer specifications.

Article master number

1577Z01

Optionally available

PROTECTIVE HOUSING

To protect against mechanical damage and extreme environmental conditions, as well as for necessary adaptation gears and additional switches, suitable housings are available in various designs.



For more information on protective housings, click here:www.fsg-sensors.de



Typical **APPLICATION AREAS**



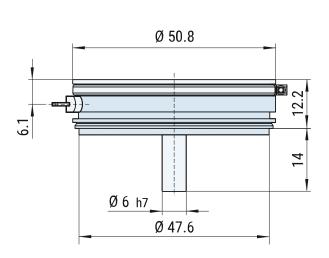


WIRE WINDING

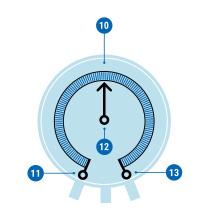
SYNCHRO DESIGN

PW620-15

DIMENSIONAL DRAWINGS



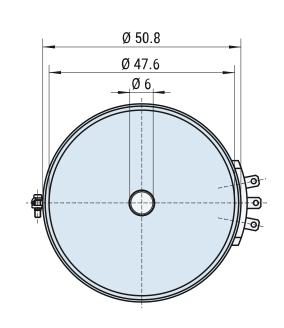
CONNECTION



Standard

- 11 Resistance start
- 12 Wiper
- 13 Resistance end





CIRCUIT VARIATIONS

Wire-wound resistive elements with shape on a painted copper wire body in single-turn or multi-turn potentiometers.



- 1 Wiper limited by stops
- 2 Wiper continius rotation without limit stops (over 360°) only for short-up without voltage
- 3 Free arrangement of short-circuit sections
- 4 Free arrangement of taps

CONTACT

If you have any questions about this or any other FSG product, please do not hesitate to contact us.

BERLIN (HQ)

- Fernsteuergeräte Kurt Oelsch GmbH Jahnstraße 68 + 70 12347 Berlin
- Info@fsg-sensors.de

 ●
 www.fsg-sensors.de

 ●
 +49 30 6291-1

 ●
 +49 30 6291-277

© Fernsteuergeräte Kurt Oelsch GmbH No guarantee for the correctness, completeness of the contents. The product illustration may ditter from original.